





LOWELL RESOURCES FUNDS MANAGEMENT

ABN 36 006 769 983

LOWELL RESOURCES FUND

Emerging Mining & Oil and Gas

AIA National Conference Surfers Paradise, July, 2019







Disclaimer



Important Notice

- This presentation does not constitute investment advice. Neither this presentation nor the information contained in it constitutes an offer, invitation, solicitation or recommendation in relation to the purchase or sale of units or shares in any jurisdiction.
- A copy of the Product Disclosure Statement ("PDS") lodged with the Australian Securities and Investments Commission ("ASIC") on 19 January 2018 is available to be viewed on the Lowell Resources Fund's website (http://www.cremornecapital.com/lrf-pds/) or can be requested from Cremorne Capital Limited, the Responsible Entity of the Lowell Resources Fund. Before deciding to acquire Units, you should read and consider the PDS in its entirety and, if in any doubt, consult with your professional advisor.
- Investors should not rely on this presentation. This presentation does not take into account any person's particular investment objectives, financial resources or other relevant circumstances and the opinions and recommendations in this presentation are not intended to represent recommendations of particular investments to particular persons. All securities transactions involve risks, which include (among others) the risk of adverse or unanticipated market, financial or political developments.
- The information set out in this presentation does not purport to be all inclusive or to contain all the information which its recipients may require in order to make an informed assessment of the Lowell Resources Fund. You should conduct your own investigations and perform your own analysis in order to satisfy yourself as to the accuracy and completeness of the information, statements and opinions contained in this presentation.
- Readers should make their own independent assessment of the information and take their own independent professional advice in relation to the information and any proposed action to be taken on the basis of the information. To the fullest extent permitted by law, the Lowell Resources Fund and its professional advisors and their related bodies corporate, affiliates and each of their respective directors, officers, partners, employees, advisers and agents and any other person involved in the preparation of this presentation disclaim all liability and responsibility (including without limitation any liability arising from fault or negligence) for any direct or indirect loss or damage which may arise or be suffered through use of or reliance on anything contained in, or omitted from, this presentation and do not make any representation or warranty, express or implied, as to the accuracy or completeness of any information, statements, opinions, estimates, forecasts or other representations contained in this presentation.
- Neither the Responsible Entity of the Lowell Resources Fund nor the Investment Manager, Lowell Resources Funds Management Ltd, is bound by any statement of intention contained in this presentation to then undertake the proposed activity, including any statement relating to the potential conduct an initial public offering for the Lowell Resources Fund.
- This presentation may include various statements which constitute statements relating to intentions, future acts, and events ("Forward Looking Statements are only predictions and are subject to risks, uncertainties and assumptions which are outside the control of the Responsible Entity and Investment Manager of Lowell Resources Fund. These risks, uncertainties and assumptions include commodity prices, currency fluctuations, economic and financial market conditions in various countries and regions, environmental risks and legislative, fiscal or regulatory developments, political risks, project delay or advancement, approvals and cost estimates. Actual values, results or events may be materially different to those expressed or implied in this presentation. Given these uncertainties, readers are cautioned not to place reliance on Forward Looking Statements.
- Any Forward Looking Statements in this presentation speak only at the date of issue of this presentation. Subject to any continuing obligations under applicable law and the ASX Listing Rules, the Responsible Entity and Investment Manager of the Lowell Resources Fund do not undertake any obligation to update or revise any information or any of the Forward Looking Statements in this presentation or any changes in events, conditions or circumstances on which any such forward looking statement is based.
- Neither the Responsible Entity or Investment Manager of the Lowell Resources Fund nor its advisors have any responsibility or obligation to inform the reader of any matter arising or coming to their notice after the date of this presentation document, which may affect any matter referred to in the presentation.



Where are we..... in the Resources Cycle?



Indicators to look for:

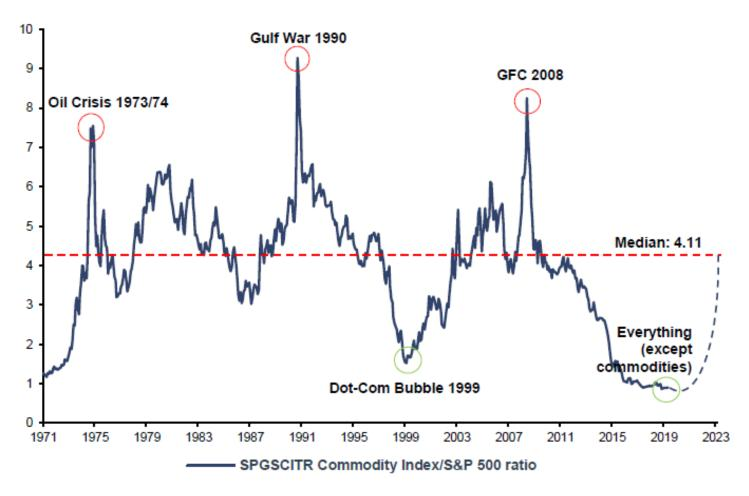
- Historic commodity price levels
- Mergers and Acquisitions (M&A)
- IPO's
- Capital Raisings (number and amount raised)
- Availability of development funding
- Emerging Company Index (SPAXEC)
- Market reaction to newsflow



Commodities vs Stocks



GSCI (TR) / S&P 500 ratio, 1970-2019



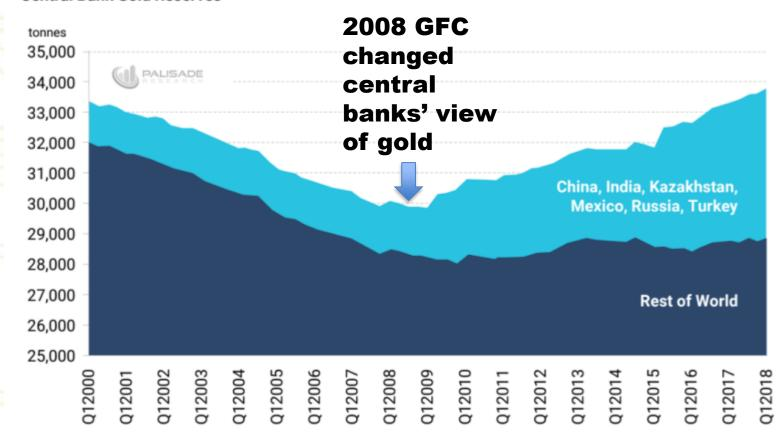
Source: Prof. Dr. Torsten Dennin, Lynkeus Capital, Bloomberg, Incrementum AG



Central Bank Gold Purchases







Source: Gold Industry Group



Euro Currency Buying Power in gold terms



Gold per EUR, in mg, 01/01/1999-01/01/2019



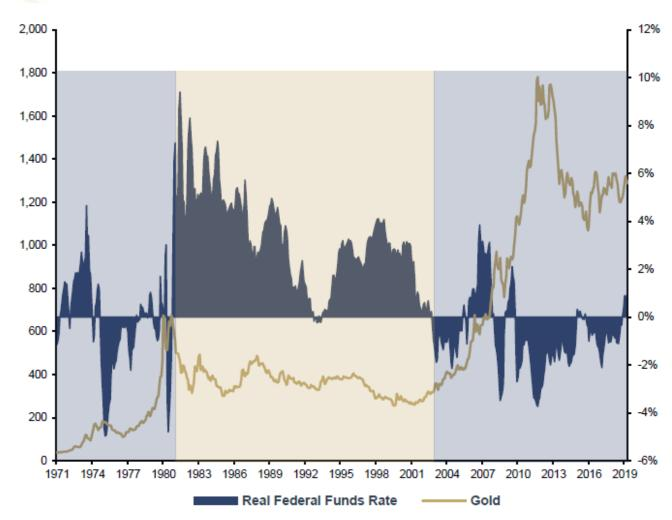
Source: Federal Reserve St. Louis, Incrementum AG



US\$ Real Interest Rates Correlation to Gold Price



When inflation is higher than real US\$ interest rates, it is generally positive for the gold price



Source: Federal Reserve St. Louis, Incrementum AG



Selected ASX listed Gold Companies



ASX Listed Gold Mining Company	Market Cap (A\$ mil)	Broker Valuation \$/sh	Broker	Share Price \$/sh	Premium to Valuation
Saracen Mineral					
Holdings (SAR)	\$3,500	\$3.20	Canaccord (June 19)	\$4.13	29%
Regis Resources					
(RRL)	\$3,300	\$4.70	Canaccord (June 19)	\$5.61	19%
Northern Star Resources					
(NST)	\$8,470	\$6.88	Hartleys (Feb 19)	\$13.25	93%
Gold Road Resources					
(GOR)	\$1,202	\$0.92	Baillieu Holst (July 19)	\$1.37	49%

ASX Listed Gold Developer	Market Cap (A\$ mil)	PFS Project Valuation AUD\$ mil	Valuation Parameters	Enterprise Value A\$ mil	Discount to Valuation
Cardinal Resources (CDV)	\$135	\$1,080	@US\$1,350/oz gold price, 0.70 AUD FX, 5% discount rate	\$171	-84%



Gold Equities – M&A Building

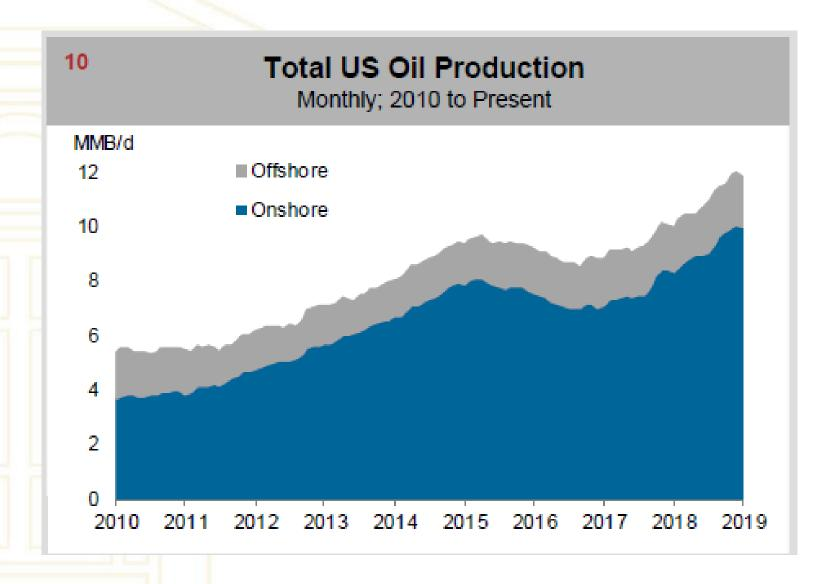


- Red Chris, BC \$1.1bn acquisition by Newcrest
- Pogo, Alaska \$420m acquisition by Northern Star
- Atlantic Gold, Nova Scotia \$820m takeover by St Barbara
- Explaurum, WA \$70m 2018 takeover by Ramelius
- Central Norseman, WA \$30m acquisition of 50% by Pantoro



US Oil Production



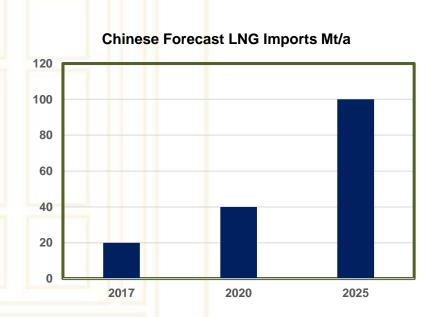


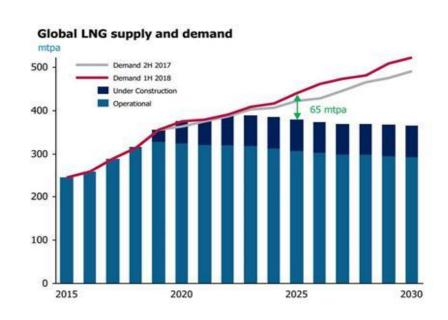


Gas: LRF increasing exposure



- China's government has recognised the importance of gas in its clean energy strategy. It has set an aggressive target with gas to account for around 10% of energy consumption by 2020 Morgan Stanley Oct 2018
- To achieve that, gas consumption needs to rise by more than 13% pa over the next two years: "a frantic growth rate".

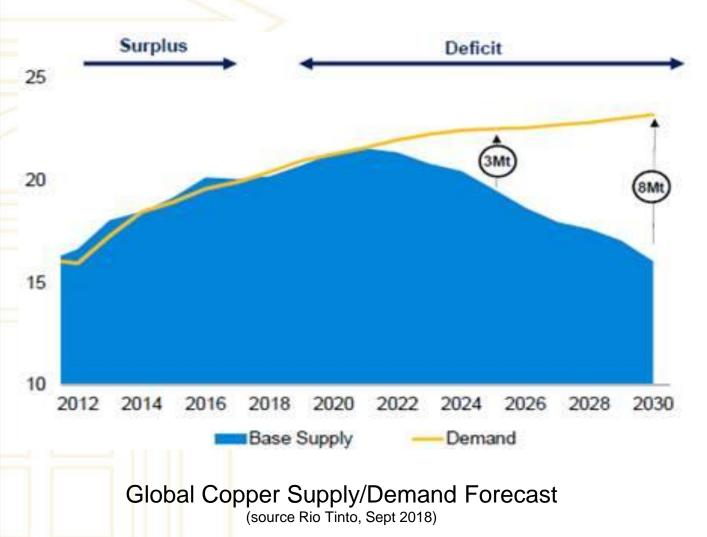






Copper



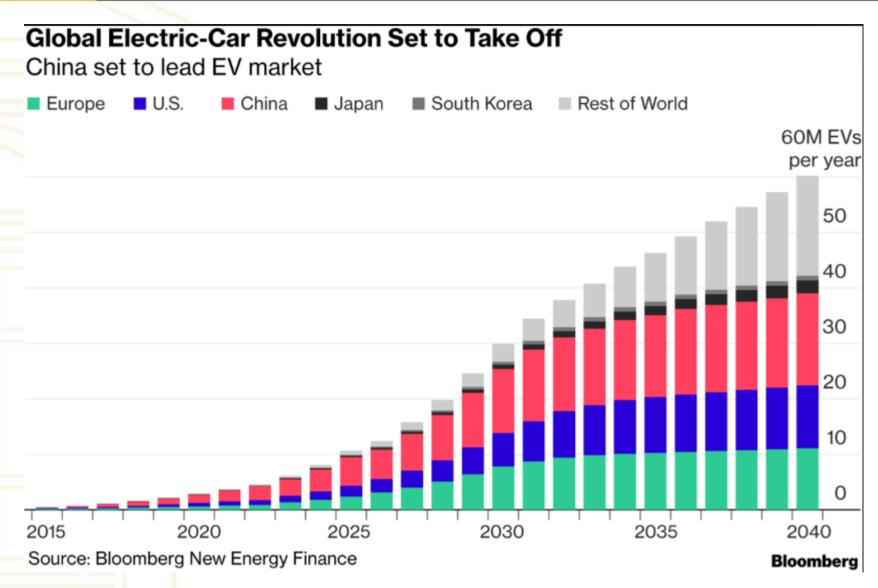


- M&A competition for copper deposits emerging (eg Solgold, MOD)
- Refined copper inventories decreasing
- mine concentrate supplies are falling
- Demand for Cu concs is rising: smelter TC/RCs costs are down to lowest in more than five years (April 2019)



Forecast EV Production







Nickel



EV batteries are moving from Ni:Co:Mn ratio of 1:1:1 to 8:1:1

Significant nickel supply growth needed – Vale

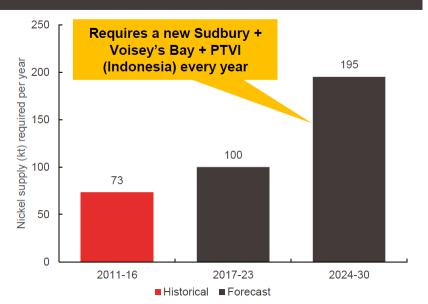
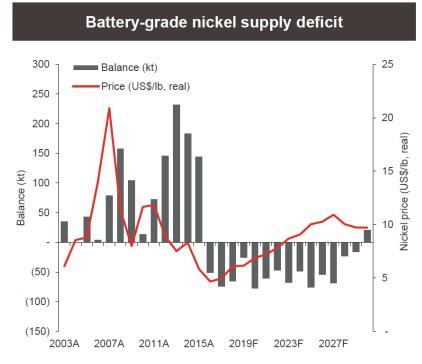


Chart source: Vale Day 2018 presentation (6 December 2018, slide 62).



Source: Wood Mackenzie, March 2019



Investment Criteria



Board		
Executives		
Remuneration		
external shareholders		
management 'hurt money' investment		
high daily turnover vs unlisted		
funding in place to reach next significant milestone; or only		
overheads funded?		
Market transparency		
Current Position in price cycle		
Fundamental outlook		
size		
grade		
exploration upside		
simple processing; or efractory/expensive/complex?		
Within the capacity of a <\$200m market cap company?		
First or second quartile on the global cost curve.		
Fiscal terms		
sovereign risk		
resource development history		
easy/in place; or uncertain/ lengthy?		
attractiveness as takeover target		



Fund Summary



Overview

Exchange

Code

Fund size (23 July 2019)	A\$18.7 m
Units on issue	2.75m units
Unit price (24 July 2019)	\$4.80
Avge Liquidity (per day, prev 3 mths)	2,300 units
Discount to NAV	29%
Number of unit holders	~500
Listing summary	

Characteristics of the Fund

ASX

LRT

Nature of Fund Long only, no gearing fund

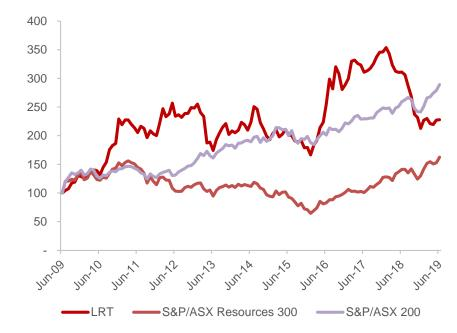
Investee Companies Junior resource companies, including gold, base and specialty metals, & energy

Investment Type Focus on global listed and unlisted resources equities

Distribution Policy 100% of taxable profits distributed annually

10 year comparison performance chart

(to 30 June 19, indexed at 100)1



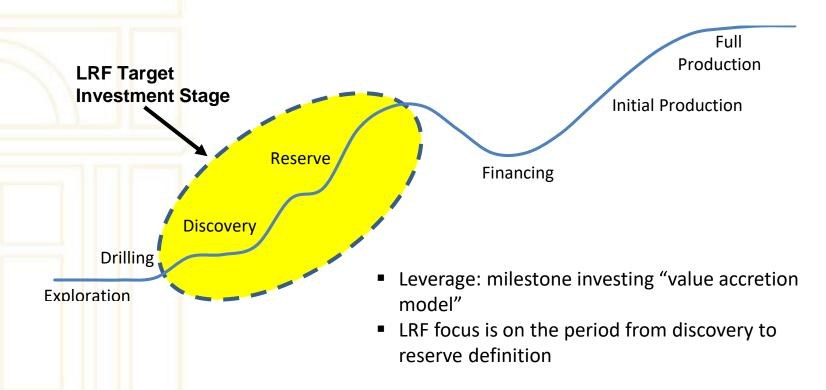
¹LRT refers to Lowell Resources Fund NAV per unit, Res 300 refers to the S&P/ASX Resources 300 and ASX 200 refers to S&P/ASX 200 and the years refer to calendar years in the chart. Investment Portfolio Performance includes distributions to unitholders and is net of operating expenses, fees, taxes and interest.



Investing in resource equities



Capitalising on value accretion: optimal stage





Investment Committee Members





John Forwood, Chief Investment Officer

Joined LRFM in November 2016

Mr Forwood is a qualified lawyer and geologist with more than 25 years experience in the resources sector. He has over 17 years of resources financing experience with RMB Resources, including 13 years as a Manager of the Telluride Fund. The Telluride Fund delivered average pre-tax returns of 28% for equity investing in the junior resources sector. Mr Forwood also has 5 years' experience in exploration and development geology in Australia, Tanzania and Indonesia. Previously, he qualified with a major Australian law firm to practice as a barrister and solicitor.



Richard Morrow, Investment Committee Member

Joined LRFM in November 2017

Mr Morrow is an equity partner with Melbourne-based stockbroker Baillieu Holst and is honorary Chairman of the Melbourne Mining Club. He has more than 30 years' experience as a sharebroker in Melbourne and in London, with a particular interest in resources. Mr Morrow is a Master Stockbroker with the Stockbrokers and Financial Advisers Association and qualified as an accredited dealer in derivatives. He is a Fellow of the AusIMM.



Stuart Baker, Investment Committee Member

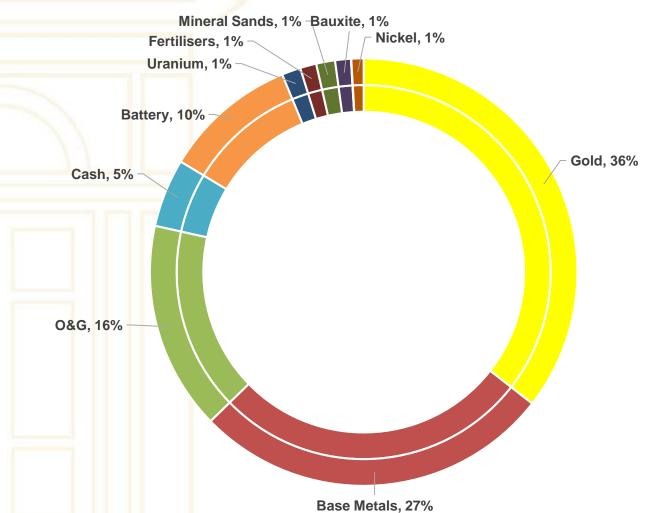
Joined LRFM in July 2018

Mr Baker brings a wide experience in valuation and analysis of energy companies. He has a strong local and international reputation for oil and gas E&P company coverage as a senior investment analyst, including 14 years with Morgan Stanley. In a career spanning more than 30 years, Mr Baker has also worked in senior research roles with BT Equities and Macquarie Equities. He crossed over to researching listed companies after gaining industry experience with international oilfield services group, Schlumberger.



Investments by Commodity 30 June 2019





Classified by main commodity of investee company's lead project.



SIGNIFICANT PERFORMERS



Adriatic Metals

- Au-Ag-Pb-Zn-Ba deposit in Bosnia
- Invested \$285k at 19cps (mostly as seed)
- Share price at 25 July A\$1.04/sh

Gold Road Resources

- •50% of 300koz pa Gruyere gold mine in WA
- Invested \$294k at 16cps
- Share price at 25 July A\$1.37/sh

Cardinal Resources

- Namdini 5.1 Moz gold reserve in Ghana. FS due Q3 2019.
- Market cap A\$159m vs Namdini PFS NPV US\$586m (post tax NPV(5) at US\$1,250/oz gold)
- •\$228k invested (not incl options) at \$0.15/sh, 25 July 2019 share price \$0.36/sh

Liontown Resources

- •75 Mt resource at 1.3% LiO2, spodumene
- Scoping Study NPV(8) post tax A\$421m
- A\$262k invested at 2.1cps
- Share price at 25 July \$0.16/sh

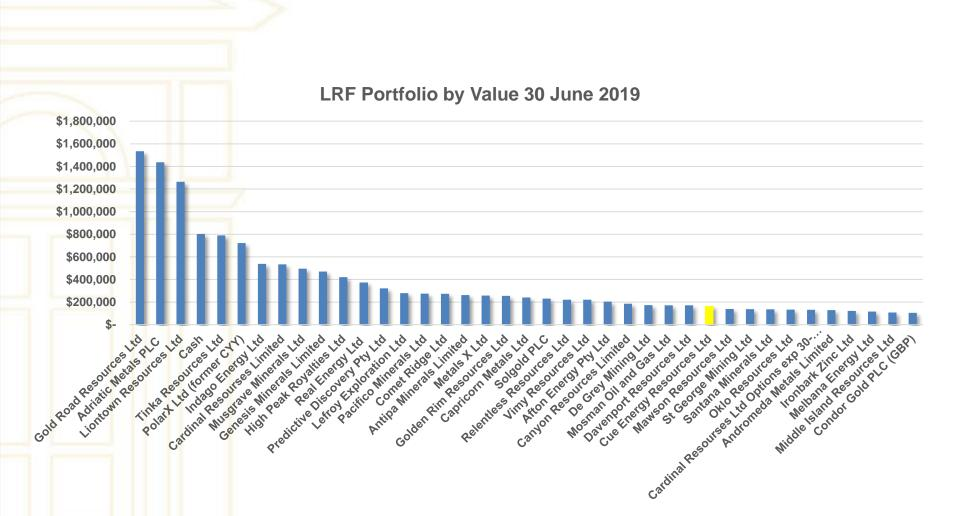
High Peak Royalties

- Oil & Gas Royalty owners over production in US and Australia
- 2.25% royalty on Origin's Peat gasfield, Qld
- •leveraged to current Santos drilling in Amadeus Basin 1% royalty on Dukas well: target 2.4 Tcf gas and 420 Bcf Helium
- •\$250k invested at 4.4cps, share price at 25 July 2019 7.5cps



Portfolio by Company



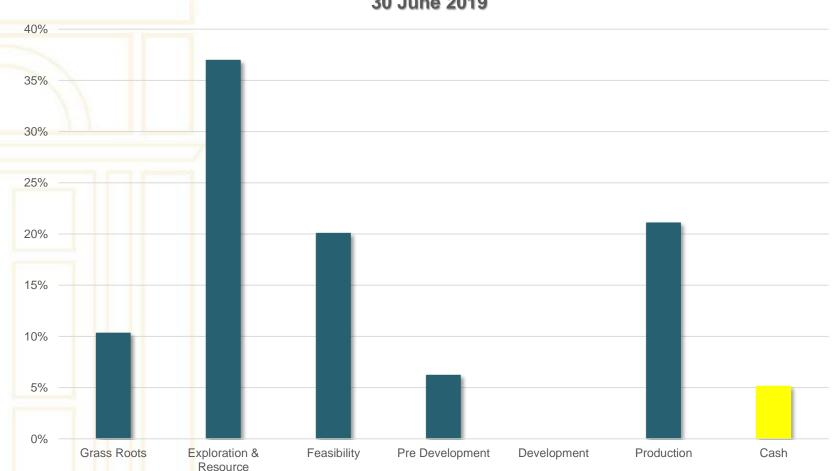




LRF Portfolio by Project Stage



Portfolio Value by Stage of Project 30 June 2019





Investment Overview & Objective



Overview

- Lowell Resources Funds Management Ltd ("LRFM" or "The Manager") manages the Lowell Resources Fund (ASX ticker 'LRT') Portfolio, and has a successful track record for over 14 years
- The Manager operates through an Investment Committee which incorporates the experience and knowledge of individuals who have direct working experience in the minerals and energy industries, geosciences, broking, banking, and funds management
- LRT unitholders are provided with broad exposure to the junior mining and energy sectors in a Portfolio that is actively managed by the Manager in accordance with its investment philosophy and stock-selection criteria
- The fund is not frightened to take profits and will realise investments once targets are reached or can no longer be achieved

Investment Objective

 LRT's investment objective is to maximise absolute returns to its unitholders over the medium to longer term, along with <u>annual</u> distribution payments of 100% of taxable profits





Historical Performance



Investment Portfolio Performance (IPP)

	LRT (after fees) ¹	Res 300	ASX 200
10 year	8.35% pa	3.85% pa	10.02% pa
5 year	0.39% pa	7.86% pa	8.85% pa
3 year	-3.73% pa	25.17% pa	12.88% pa
2 year	-14.41% pa	27.01% pa	12.28% pa
1 year	-26.78% pa	14.96% pa	11.55% pa
6 months (to 30 June 2019)	7.00%	24.83%	19.73%

 $^{^{\}rm 1}$ Investment performance figures reflect the historic performance of Lowell Resources Fund, net of fees

 $^{^{2}}$ Methodology for calculating total return is based on MorningStar, which assumes reinvestment of dividends

³Investment performance is pre-tax and ignores the potential value of franking credits on dividends that were partially or fully franked



The Manager



Lowell Resources Funds Management Ltd

Stephen Mitchell, Chairman

Joined LRFM in February 2011

Mr Mitchell has over 30 years' experience in the resources sector with experience in management, corporate advisory and investment banking. As MD, Mr. Mitchell developed Molopo Energy into an ASX 200 energy company with projects in Australia, Canada, the US, Asia and Africa. Previously he was Chairman of Lowell Capital, the Responsible Entity for the Lowell Resources Fund, and had various corporate advisory/finance roles specialising in resources. He is currently Chairman of Indago Energy and Afton Energy. Mr Mitchell completed a MA in International Economics and Politics at Johns Hopkins University in the US.

John Forwood, Director & Chief Investment Officer

Joined LRFM in November 2016

Mr Forwood is a qualified lawyer and geologist with more than 25 years experience in the resources sector. He has over 17 years of resources financing experience with RMB Resources, including 13 years as a Manager of the Telluride Fund. The Telluride Fund delivered average pre-tax returns of 28% for equity investing in the junior resources sector. Mr Forwood also has 5 years' experience in exploration and development geology in Australia, Tanzania and Indonesia. Previously, he qualified with a major Australian law firm to practice as a barrister and solicitor.

Richard Morrow, Director

Joined LRFM in November 2017

Mr Morrow is an equity partner with Melbourne-based stockbroker Baillieu Holst and is honorary Chairman of the Melbourne Mining Club. He has more than 30 years' experience as a sharebroker in Melbourne and in London, with a particular interest in resources. Mr Morrow is a Master Stockbroker with the Stockbrokers and Financial Advisers Association and qualified as an accredited dealer in derivatives. He is a Fellow of the AusIMM

Steven O'Connell, Director

Joined LRFM in March 2009

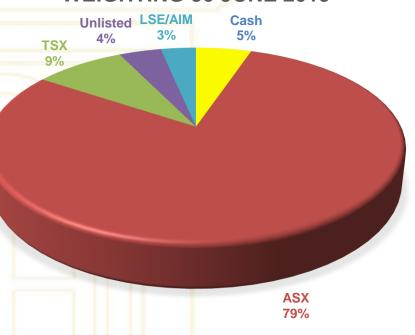
Mr O'Connell has over 30 years' extensive finance industry experience in asset management, life insurance, custodial services, financial planning and superannuation (consulting, administration and trustee services). He has headed the compliance and risk management functions for several large multi-national asset managers. Mr O'Connell has been appointed company secretary for a number of asset managers, headed custodial operations for corporate actions, reconciliations and unlisted trust management and was a key person in the eventual sale of Mellon Australia's superannuation and administration consulting businesses in 2005. He has held Board positions at one of Australia's leading asset management companies, chairs Compliance Committees for leading asset managers and continues to be a Responsible Manager for a number of asset management companies.



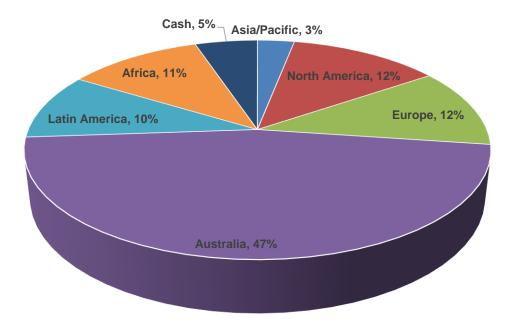
Portfolio Characteristics



WEIGHTING 30 JUNE 2019



Portfolio by Geography of main project 30 June 2019





Stock Selection



Top down focus



- Macroeconomics
- Equity markets

- Market sectors
- Commodities
- Resource categories
- Individual stocks

Criteria

- ✓ Management
- ✓ Geographic location
- √ Geological setting
- ✓ Resource/reserve magnitude
- ✓ Grade, metallurgy
- ✓ Stage
- ✓ Infrastructure and market
- ✓ Indicative economics
- ✓ Valuation
- ✓ Timing



Our Investment Process





Disposal: Onmarket / Trade Sale

- LRF will typically hold less than 5% shareholding
 - Allows a range of exit alternatives in relatively illiquid stocks
 - In a boutique fund, these positions can still 'move the needle' for performance

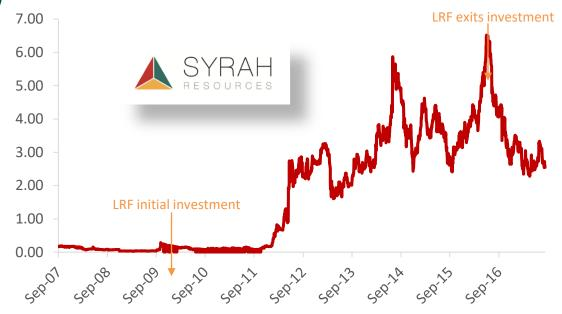


Case Study: Syrah Resources



Syrah Resources Limited (ASX: SYR)

- Australian-based industrial minerals and technology company, with a focus on graphite in Mozambique
- LRF's first investment in SYR was in December 2009, at around \$0.18/share
- Accumulated a holding of around 2.2m shares by April 2012
- Progressively sold down all exposure between June 2012 and April 2016
- Generated a realised gain of A\$7.7m, or 1802.9% total return on the investment



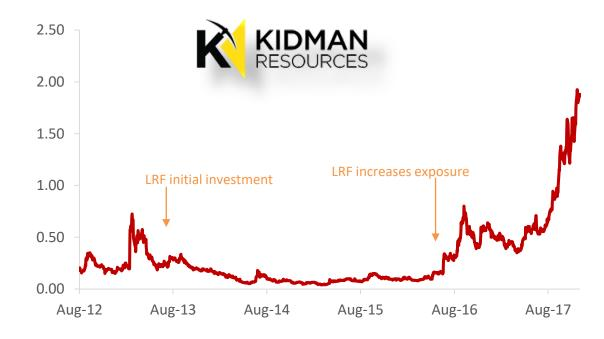


Case Study: Kidman Resources



Kidman Resources Limited (ASX: KDR)

- Fast-growing Australian resource company, focused on gold and lithium, located near Southern Cross, in the Archaean Forrestania belt of Western Australia
- LRF's first investment in KDR was in August 2013
- Accumulated a holding of around 4.3m shares by August 2016 at an average cost of \$0.12/share
- Sold position between September 2016 and November 2018 averaging circa \$1.20/sh.
- Generated a realised gain of \$5.1m, or over 800% total return on the investment





Lowell – a unique investment opportunity



Fund focus

 One of the very few investment funds that offers exposure to the junior resources sector across Australia and global stock exchanges in unlisted and listed companies

Successful track record for 10+ years

- Superior performance over the short, medium and long term
- Historical 10 year total portfolio performance of 8.35% p.a. after fees (to 30 June 2019)
- Fund must distribute of all taxable profits (4 distributions over the past 8 years)

Experienced management

 Deep technical, financial and commercial expertise and networks with experience through numerous cycles.

Unique network – not easily replaced

- Access to deal flow in public and private markets
- Proven ability to generate returns throughout the cycle
- Potential for structured investment opportunities through consultant relationships

Liquidity

- ASX listing to provide liquidity



Contact



Lowell Resources Funds Management Limited

Investment Manager

ACN 006 769 982

AFSL 345674

Address

Level 6, 412 Collins Street,

Melbourne VIC 3000

Tel: (03) 9642 0655

Fax: (03) 9642 5177

Email: johnf@lowell.net.au

Cremorne Capital Limited

Responsible Entity

ACN 006 844 588

AFSL 241175

Address

8 Chapel Street,

Richmond VIC 3121

Tel: (03) 9665 2499